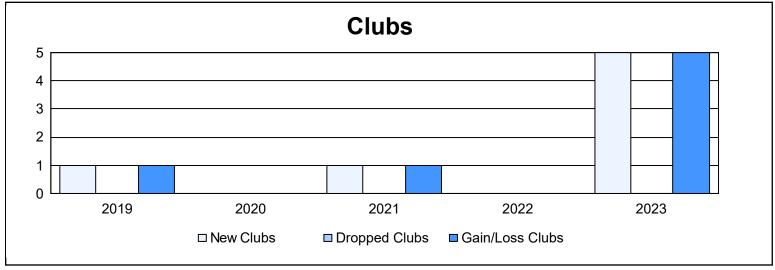
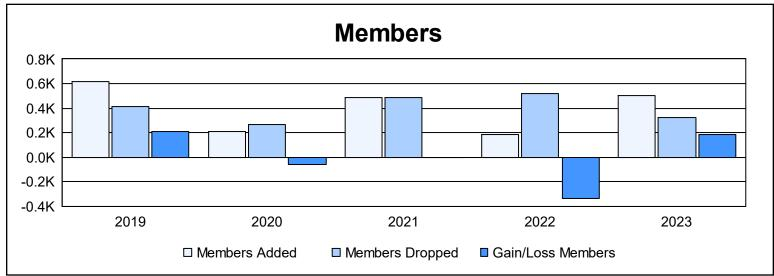
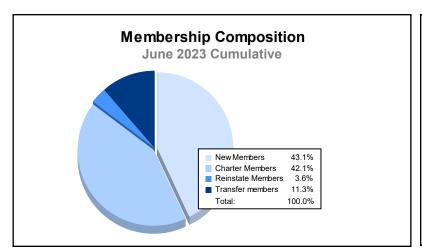
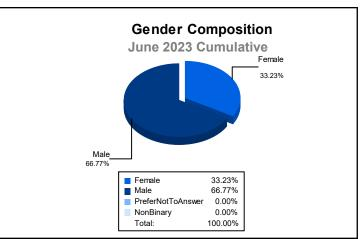
District 300C 1 As of June 2023 Cumulative

Year	New Clubs	Dropped Clubs	Gain/ Loss Clubs	New Members	Charter Members	Reinstate Members	Transfer Members	Total Member Added	Total Members Dropped	Gain/ Loss Members
2018-2019	1	0	1	542	57	13	6	618	409	209
2019-2020	0	0	0	176	2	21	7	206	269	-63
2020-2021	1	0	1	389	40	41	16	486	487	-1
2021-2022	0	0	0	155	2	19	8	184	522	-338
2022-2023	5	0	5	218	213	18	57	506	324	182
Average	1	0	1	296	63	22	19	400	402	-2









MBR0065 Page 2 of 2 10/6/2023 2:52:48PM